

Study on the Etiological Factors of Female Infertility and To Evaluate the Effect of Pharmacist-Led Patient Counseling In Improving Pregnancy Rate among Infertile Patients

SurabhiMohan.k^{1*},Dr.Tamil selvan.T²,Vineetha.S³,Liya Byju¹, Shafeena¹

¹ Department of pharmacy Practice, Nehru College of Pharmacy, Kerala University of Health Science, Thrissur, Kerala

² Professor and Head, Department of Pharmacy Practice, Nehru College of Pharmacy, Thrissur, Kerala ³ Assistant professor, Department of Pharmacy Practice, Nehru College of Pharmacy, Thrissur, Kerala

Submitted: 01-03-2022

Accepted: 15-03-2022

ABSTRACT

AIM: The aim of this Study is to study the etiological factors of female infertility and to evaluate the effect of pharmacist--led patient counselling in improving pregnancy rate & medication adherence among infertile patients.

METHODOLOGY: Participants were randomly assigned to either the 'pharmacist-led intervention' or 'usual care' group. In addition to the usual care, the intervention group also received the pharmacist-led intervention involving a single faceto-face counselling and education with patient information leaflet. The Morisky Medication Adherence Scale –8 (MMAS-8) score was used to measure the adherence to medication.

RESULT: Of 142 cases of infertility, etiological factors like PCOS (66.2%), Irregular menstrual cycle (60.6%), overweight (46.5%) were more prominent. Counselling regarding lifestyle changes appears to improve etiological factors and pregnancy rate in infertile women. Patient education on medication adherence provided by pharmacist resulted in increasing medication adherence at the end of the study.

CONCLUSION: This study makes important contributions to knowledge the etiological factors associated with infertility. On the basis the results, counselling is beneficial for infertile patients, but more effective studies are needed.

Key words: Infertility; Etiological factor; Medication adherence; Patient counselling; MMAS-8

I.INTRODUCTION

Infertility (clinical definition): a disease of the reproductive system defined by the failure to achieve a clinical pregnancy after 12 months or more of regular unprotected sexual intercourse. (ICMART and WHO revised glossary of ART terminology, 2009^*)^[1].

Infertility is a special reproductive health defect that is different from other diseases. It is not life threatening, but the detrimental influence of infertility to patients, their families and the whole society should not be underestimated ^[2].

Abnormal menstrual cycle patterns are expected to be an important predictor of reduced fertility.

Menstrual cycle patterns were related to a reduced conception rate and to survival of the pregnancy indicate that the mechanisms probably are female functional disturbances in ovulation, conception, implantation, or sustained pregnancy, linked with abnormal menstrual cycle patterns. Thus, identification of medical and environmental causes of abnormal menstrual cycle patterns may provide clues to the causes of infertility³

I.1POLYCYSTIC OVARIAN SYNDROME

Polycystic ovarian syndrome is a common hormonal disorder affecting an increasing number of women and it is also known as 'polycystic ovary 'Steineventhalsyndrome'or disease'. 'hyperandrogen anovulation syndrome. PCOS is characterized by increased androgens (male hormones), such as testosterone as shown by excess hair growth, acne or raised blood testosterone levels, lack of regular ovulation (irregular menstrual periods) or failure to release an egg from the ovary. In PCOS follicles in ovary stop growing at about halfway to maturity and ovulation does not proceed. The follicles become cysts, which are usually less than 1 cm and are arranged around the ovary, just below the surface. On an ultrasound, the diagnosis of polycystic ovaries is confirmed if there are more than 12 follicles visible on one ovary. Women with PCOS



may have reduced fertility due to the associated endocrine and gynecologic abnormalities that impact ovarian quality and function.

I.2TUBAL FACTORS

Tubal factors, as well as factors affecting the peritoneum (lining of the pelvis and abdomen), account for about 35% of all infertility problems. The fallopian tube is the passage way for the egg to enter the uterus. Tubal factor infertility is mainly caused by sexually transmitted infections. abdominal surgery or diseases such as endometriosis. Pelvic inflammatory disease (PID) can also cause the inner lining of the tubes to become permanently scarred.

I.3ENDOMETRIOSIS

Endometriosis is a complex disease defined by the presence of endometrial glands and stroma outside the uterine cavity, and can manifest as peritoneal or visceral lesions, adhesions, fibrosis, endometrioses or any combination of the above. Endometriosis has been associated with infertility;several mechanisms have been proposed for the association of endometriosis and infertility however, the exact cause of infertility is not definitively known^[9].

I.4THYROID DISORDERS

Thyroid disorders refer to a group of disorders that cause deregulated functioning of the thyroid gland, resulting in the overproduction (hyperthyroidism) or underproduction (hypothyroidism) of thyroid hormones. Thyroid dysfunction can affect fertility in various ways resulting in anovulatory cycles, luteal phase defect, high prolactin (PRL) levels, and sex hormone imbalances. Therefore, normal thyroid function is necessary for fertility, pregnancy, and to sustain a healthy pregnancy, even in the earliest days after conception.

I.5AGE OF FEMALE

Women are born with all the eggs that they will ever have in their ovaries, unlike men who continue to produce sperm their entire lives. Even though they have over a million eggs in their ovaries at birth, only about 300,000 eggs left by the time they reach puberty. Of the eggs remaining at puberty, only about 300 will be ovulated during entire reproductive years and the rest will undergo atresia^[11].Fertility begins to decline significantly in mid 30s and accelerates in late 30s, Some women even begin to experience a decline in their fertility in their late 20s and early 30s.

I.6CONTRACEPTIVE USE

Wide ranges of effective and safe reversible modern contraceptives are available in

the contemporary world. Despite the advancement in contraceptive technologies and organized international effort over the last few decades; the concern of women who use reversible contraception related to time to return of fertility still remained un answered It is also important to know the effect of contraception use on the subsequent fertility. Delay of fertility after termination of contraception remains a big concern for women who are using contraception ^[4].

1.70BESITY

Obesity, which is an important health issue, is a common problem among women of reproductive age. Obesity and overweight involve an abnormal and excessive fat accumulation that negatively affects the health of the body. Obesity causes infertility through various pathways, including impaired ovarian follicular development, qualitative and quantitative development of the oocyte, fertilization, embryo development, and implantation^[10]

Because of the huge impact of infertility on human reproductive health, such risk factors have attracted much concern^[27]

1.8INFERTILITY COUNSELLING

Women with infertility are a population challenged by physical, psychological, emotional, and financial demands which accompany treatment, some women report incorrect fertility and medication-taking. The current study aimed to determine the rates of medication adherence in women undergoing Infertility treatment. The management of infertility may require lifestyle modifications and drug therapy for a long period. Patient understanding regarding the condition plays a very important role in management of infertility. Effective patient counselling makes the patient understand his/her status, necessary lifestyle modifications and pharmacotherapy in a better way and thus enhance patient compliance. The aims of counselling are to understand and resolve issues arising from infertility and infertility treatment and to clarify ways of dealing with the problem more effectively.

1.9MEDICATION ADHERENCE

Adherence can be defined as "the extent to which a person's behaviour (i.e., taking medication, following a diet, and/or executing lifestyle changes) corresponds with the agreed recommendations from a health care provider". With respect to Infertility treatment, adherence is referred to the continuation of treatment cycles



including medication adherence recommended by the infertility provider until pregnancy is attained or there are provider suggestions to discontinue the treatment⁸.

Medication adherence has 3 distinct components including initiation, implementation, and discontinuation. Initiation is when a patient receives the first dose of a prescribed medication. when a patient receives the first dose of a prescribed medication. Furthermore. Implementation refers to the degree to which the patient's actual medication usage corresponds to the prescribed medication regimen. Finally, discontinuation occurs when the next scheduled dose is omitted and no more medication is taken after this point. Thus, non-adherence occurs with late or no initiation of the prescribed medication, suboptimal implementation of the prescribed regimen, or early discontinuation^[8].

I.9.1METHODS TO MEASURE ADHERENCE

Various methods have been reported and are in use to measure adherence. The methods available for measuring adherence can be broken down into direct and indirect methods of measurement.

Direct methods include direct observed therapy, measurement of the level of a drug or its metabolite in blood or urine and detection or measurement of a biological marker added to the drug formulation, in the blood⁽¹³⁾

Indirect methods include patient questionnaires, patient self-reports, pill counts, rates of prescription refills, assessment of patient's clinical response, electronic medication monitors, measurement of physiologic markers, as well as patient diaries.

MORISKY MEDICATION ADHERENCE SCALE

One of the most commonly used questionnaires to assess medication adherence is the Morisky Medication Adherence Scale. The Morisky Medication Adherence Scale, otherwise known as the Morisky Scale (MMAS-8), has proved to be a valuable resource to address adherence concerns, such as forgetting to take medications or discontinuing medications without guidance. If a patient scores higher on the scale, they are evaluated as more adherent. If they score lower on the scale, they are presumed to be struggling with nonadherence. By understanding how the patient scored on the scale, clinicians and health organizations can identify underlying issues that prevent patients from taking their medications correctly, if at all [54]

The tool uses a series of short behavioral questions geared in such a way to avoid "yessaying" bias commonly seen with chronic care patients. More specifically, the wording of the questions is rearranged to prevent answers that tend to follow certain behavioral patterns. This allows the patient to respond to questions about nonadherence in a spirit of full disclosure for the clinician.

Items 1 through 7 have response choices "yes" or "no" whereas item 8 has 5-point Likert response choices. Each "no" response is rated as "1" and each "yes" is rated as "0" except for item 5, in which each response "yes" is rated as "1" and each "no" is rated as "0". For item 8, if a patient chooses response "0", the score is "1" and if they choose response "4", the score is "0". Responses "1, 2, 3" are respectively rated as "0.25, 0.75, 0.75". Total MMAS-8 scores can range from 0 to 8 and have been categorized into three levels of adherence: high adherence (score = 8), medium adherence (score of 6 to < 8), and low adherence (score < 6)^[53]

II.MATERIALS AND METHODS II.aSTUDY DURATION

The study was carried out between October 2020 to October 2021

II.bSTUDY DESIGN

A prospective observational study

II.cSAMPLE SIZE

About 142 patients; Group 1=72 & Group 2= 70 **II.dSTUDY SITE**

This study was conducted at Department of Gynecology, Valluvanad Hospital, Ottapalam, Kerala. The study was approved by the Institutional Ethics Committee of Nehru College of Pharmacy, Pampady. Approval number: IEC/NOV/20/009

II.eSTUDY POPULATION

In total 150 patients were screened; 142 patients were included in this study as per the inclusion exclusion criteria. And they were divided into 2 groups: group 1 include 72 patients and group 2 include 70 patients.

II.fSTUDY MATERIALS

Informed Consent Data Collection Form MMAS-8 Ouestionnaire

Patient information leaflets

II.gINCLUSION CRITERIA

- Non menopausal women
- Age between 18 49
- At least one year of infertility
- **II.hEXCLUSION CRITERIA**



- Unmarried women
- Post-menopausal women
- Mentally retarded patients
- Women with less than one-year time from their pregnancy willingness
- Women taking any other alternative system medicine or treatment.

II.iMETHODOLOGY

More than 150 participants were screened, of whom 146 gave consent for further study. Of these 145 patients passed all the eligibility criteria. Following informed consents and collection of baseline measurements, participants were randomly assigned to either the 'pharmacist-led intervention' or 'usual care' group. In addition to the usual care, the intervention group also received the pharmacist-led intervention involving a single faceto-face counseling (30-min session) and education with patient information leaflet. The Morisky Medication Adherence Scale -8 (MMAS-8) score was used to measure the adherence to medication. The counseling component focused on life style modification in improving risk factors, personal barriers to taking medication and is aimed at helping participants understand their medicationtaking behaviors while addressing the actions needed to maintain a high level of adherence. Reassessment of the etiological causes of infertility and the medication adherence were done at the time of follow-up.

DATA COLLECTION: Demographic details of subjects were collected by data collection forms during their visit at OP department. From patients the information related to Age, BMI, infertility history, PCOS, Hirsutism, Thyroid, Menstrual cycle, has been documented through questioning. General examination has been done by physician as part of routine checkup. The ovulation was evaluated using ultrasonography and also the openness of tubes was examined using X-ray of uterus and fallopian tubes.

II.J PLAN OF THE STUDY

III.STATISTICAL ANALYSIS

Data was entered in Microsoft Excel. Frequency and percentages of study parameters were calculated by using descriptive statistics. The obtained data was analyzed by using SPSS software. Paired t-test and chi square test was perfirmed to find out the effectiveness of intervention. For all statistical analysis, p<0.05 was considered statistically significant.

IV.RESULT

Infertility is defined as a disease of the reproductive system defined by the failure to achieve a clinical pregnancy after 12months or more of regular unprotected sexual intercourse. This was a prospective study was including 142 infertile women visited to Gynecological department of Valluvanad Hospital, Ottapalam. The aim was to Study the etiological factors of female infertility and to evaluate the effect pharmacist--led patient counseling in improving pregnancy rate& medication adherence among infertile patients.

More than 150 participants were screened, of whom 146 gave consent for further study. Of these 145 patients passed all the eligibility criteria. Participating patients had at least one year of infertility, with duration of at least 12 months of marriage. Follow-up was completed for 142 cases.

IV.1aETIOLOGICAL FACTOR: AGE OF FEMALE

Of 142 cases of infertility, the females were 18 to 49 years of age, with 4 patients (2.81%) over 35 years of age in this study population, 65 patients (45.77%) were females under 25 years of age and 73 patients (51.40%) were between 26-35 years of age.

Tuble. I Distribution Dused on fige Group			
NO: SUBJECTS (N=142)	PERCENTAGE (%)		
65	45.8 %		
73	51.4 %		
4	2.8 %		
	NO: SUBJECTS (N=142) 65		

Table: 1 Distribution Based on Age Group



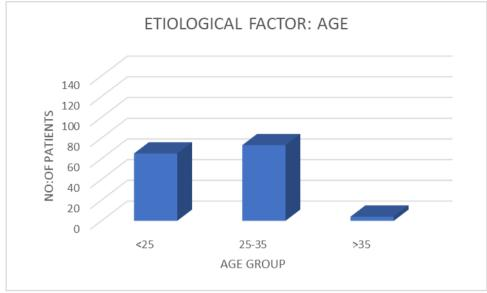


Fig:1 Distribution Based on Age Group

IV.1b.ETIOLOGICAL FACTOR: BMI

The median BMI was 25 kg/m². A BMI range between 18 - 25 kg/m² was taken as normal weight. Below 18 kg/m² was considered as underweight, 25 - 30 kg/m²was considered as

overweight and above 30 was considered as obese. A BMI below 18 kg/m² was found in 29 (20.42%) women, BMI 18-25 kg/m² in 35 (24.64%) women, BMI 25 - 30 kg/m² in 66 (46.47%) women and >30 in 12 (5.5%) women.

BMI GROUP	NO: OF SUBJECTS(N=142)	PERCENTAGE (%)	
UNDERWEIGHT	29	20.4 %	
NORMALWEIGHT	35	24.6 %	
OVERWEIGHT	66	46.5 %	
OBESITY	12	5.5 %	

Table 2: Distributions Based On BMI



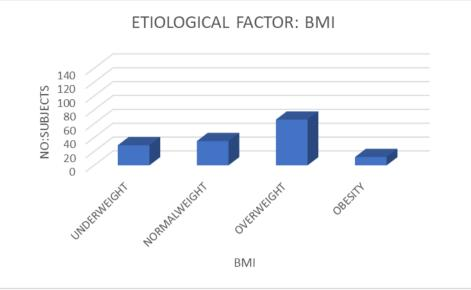


Fig: 2 Distributions Based On BMI

FACTOR:

IV.1c.ETIOLOGICAL MENSTRUAL CYCLE

Menstrual cycles were evaluated in all subjects in which 86 patients suffered from irregular menstruation (60.56%) of the total and the remaining 56(39.43%) patients were found to have normal menstrual cycles. This result suggests a positive relationship of irregular menstrual cycles with infertility as many of the patients are having irregular menstrual cycles (TABLE 3, FIGURE 3)

Table3: Distribution Based o	n Etiological Factors	Irregular menstrual cycle
Tables. Distribution Daseu o	n Eulological Factors	integular mensu uar cycle

ETIOLOGICAL FACTOR	NO: SUBJECTS (N=142)	PERCENTAGE (%)
IRREGULAR CYCLE	86	60.6 %
REGULAR CYCLE	56	39.43 %

IV.1d.ETIOLOGICAL FACTOR: HISTORY OF CONTRACEPTION

In the 142 enrolled patients, 106 patients were not having history of contraception (74.64%) and only

small proportion of subjects were having a history of contraception compared to total population and all of them had discontinued contraception before 12 months (TABLE 4) & (FIGURE 3).

Table4; Distribution Based on Etiological Factors: H/O Contraception

Tuble i, Distribution Dused on Etiological Tuetorst 11, o Contraception			
ETIOLOGICAL	NO: SUBJECTS (N=142)	PERCENTAGE (%)	
FACTOR			
H/O CONTRACEPTION	36	25.4 %	
NO H/O	D 106	74.64 %	
CONTRACEPTION			

IV.1e.ETIOLOGICAL FACTOR: POLYCYSTIC OVARY SYNDROME

Of the total 142 patients, 94 women were having PCOS (66.2%) of the total population and 48 women were not having PCOS (33.80%) (TABLE 5) & (FIGURE 3)



Table5; Distribution Based on Etiological Factors: PCOS

Tables, Distribution based on Etiological Factors. 1 COS			
ETIOLOGICAL	NO: SUBJECTS (N=142)	PERCENTAGE (%)	
FACTOR			
PCOS	94	66.2 %	
WITHOUT PCOS	48	33.80 %	

IV.1f.ETIOLOGICAL FACTOR: ENDOMETRIOSIS

In the total study population endometriosis was reported by 5(3.5%) women and 137(96.47%) of the total population were not having endometriosis (TABLE 6 & FIGURE 3).

Table6; Distribution Based on Etiological Factors: Endometriosis

Tubleo, Distribution Dused on Eurorogical Tuetoris, Endometriosis			
ETIOLOGICAL	NO: SUBJECTS (N=142)	PERCENTAGE (%)	
FACTOR			
ENDOMETRIOSIS	5	3.5 %	
WITHOUT ENDOMETRIOSIS	137	96.47 %	

IV.1g.ETIOLOGICAL FACTOR: THYROID

A total of 35(24.6%) patients were having thyroid abnormalities detected by assessing TSH levels in blood, rest of the study population 107(75.35%) were not having abnormalities in TSH levels (TABLE7& FIGURE 3).

Table7; Distribution Based on Etiological Factors: Thyroid

ETIOLOGICAL FACTOR	NO: SUBJECTS (N=142)	PERCENTAGE (%)
THYROID	35	24.6 %
WITHOUT THYROID	107	75.35 %

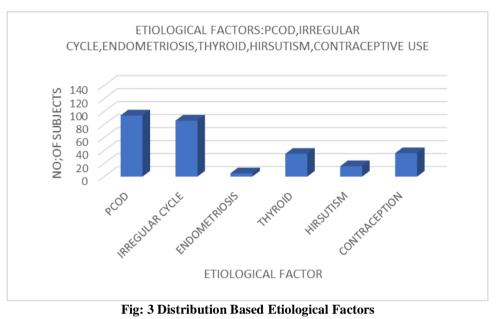
IV.1i.ETIOLOGICAL FACTOR: HIRSUTISM

Among the 142 subjects, 16 women with infertility presented with hirsutism (TABLE 8& FIGURE 3). All of these patients were also having PCOS.

Table8; Distribution Based on Etiological Factors: Hirsutism

ETIOLOGICAL	NO: SUBJECTS (N=142)	PERCENTAGE (%)	
FACTOR			
HIRSUTISM	16	11.3 %	
WITHOUT HIRSUTISM	126	88.73 %	





IV.2.EFFECT OF COUNSELLING ON

ETIOLOGICAL FACTORS PCOS was found to be improved (higher) in women in lifestyle intervention vs usual care groups, with (P=0.001). Irregular menstruation was also found to be improved in women in the interventional group but not significantly different for women in lifestyle intervention vs usual care groups, with a (P=0.130). Moreover, Improvement in BMI was also not significantly different for women in interventional vs usual care groups.

ETIOLOGICAL FACTOR	IMPROVEMENT	INTERVENTIONAL GROUP{N=72}	NON- INTERVENTIONAL GROUP{N=70}	P VALUE
PCOD	REDUCED FOLLICLE SIZE	41	17	0.001*
IRREGULAR CYCLE	REGULAR CYCLE	36	29	0.168
THYROID	NORMAL TSH	17	6	0.020
HIRSUTISM	REDUCED HAIR GROWTH	4	1	0.106
UNDERWEIGHT	NORMAL WEIGHT	12	9	0.793



OVERWEIGHT	NORMAL WEIGHT	24	18	0.170
OBESE	NORMAL WEIGHT	2	1	0.364

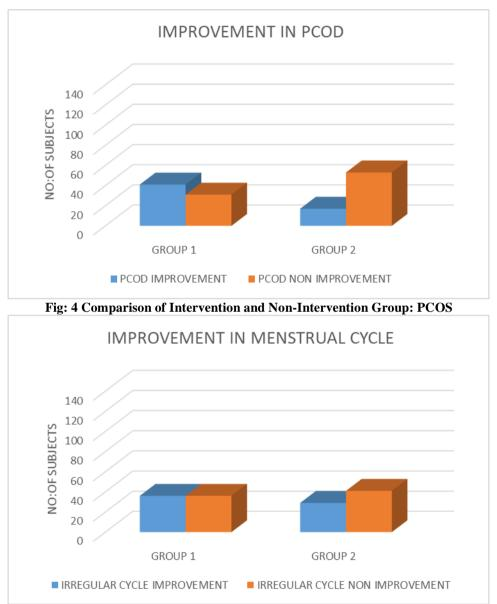


Fig: 5 Comparison of Intervention and Non-Intervention Group: MENSTRUAL CYCLE



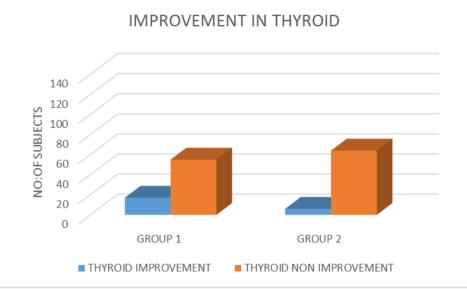


Fig :6 Comparison of Intervention and Non-Intervention Group: THYROID

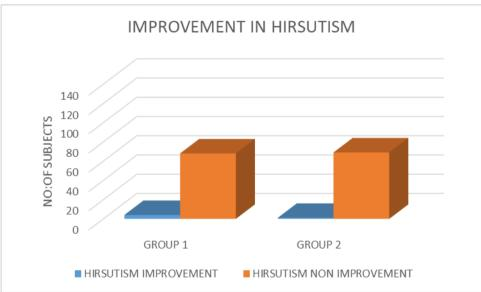


Fig: 7 Comparison of Intervention and Non-Intervention Group: HIRSTISM





Fig: 8 Comparison of Intervention and Non-Intervention Group: BMI

IV.3.EFFECT OF COUNSELLING ON PREGNANCY RATE

A comparison of pregnancy outcomes in usual care and the interventional group is presented in Table;10 and figure; 9, In the total study population 20 participants in the intervention group and 11 participants in the control group had positive pregnancy outcomes. However, there was no significant difference between the two groups concerning positive pregnancy outcomes (P = 0.062)

Table:10 Comparison of Interventional and Non- Interventional Group Based on Pregnancy Outcome

OUTCOME	INTERVENTIONAL GROUP (N= 72)	NON- INTERVENTIONALGROUP (N=70)	P value
POSITIVE PREGNANCY OUTCOME	20	11	0.082
NO OUTCOME	52	59	



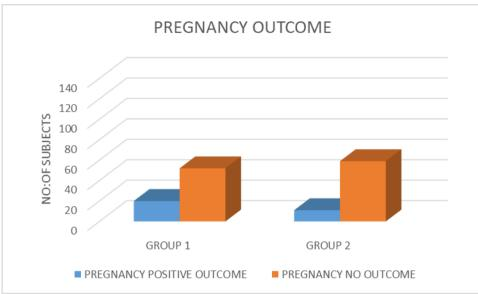


Fig: 9: Comparison of Control and Interventional Group Based on Pregnancy Outcome

IV.4.IMPACT	OF	PHARMACIST
INTERVENTION	ON	MEDICATION
ADHERENCE		

At baseline 26 patients in the interventional group were in low adherence,44 patients in medium-range and 2 patients in high adherence range. After follow-up 9 patients were in the low adherence range, 27 were in the medium-range, 36 patients were in the high adherence range.

In the control group at baseline 17 patients were in the low adherence range, 52 in the medium range, 1 in the high adherence range. After followup 30 patients were in the high adherence range, 27 in the medium-range and 13 were in the low adherence range.

Statistical analysis of this data shows a significant improvement in medication adherence in both groups (p=.001) but the difference in both groups is not statistically significant.

MMAS-8	Adherence range	Intervent ional group (n=72)	t	df	P value	Control group (n=70)	t	df	P value
MMAS -8 (BEFORE)	LOW ADHERENC	26				17			
· · · · ·	Е								
	MEDIUM	44	10.313	71	0.001	52	7.297	69	0.001
	ADHERENC								
	Е								
	HIGH	2				1			
	ADHERENC								
	Е								
MMAS-8	LOW	9				13			
(AFTER)	ADHERENC								
	Е								
	MEDIUM	27				27			
	ADHERENC								
	Е								
	HIGH	36				30			

TABLE: 11 Comparisons of Pre and Post Medication Adherence Scores in Interventional and Non-
Interventional Group



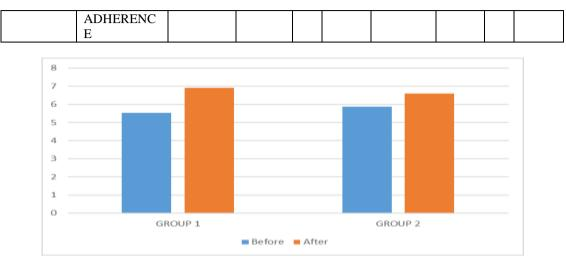


Fig: 10 Comparisons of Pre and Post Medication Adherence Scores Interventional and Non-Interventional Group

V.DISCUSSION

This prospective study involving 142 infertile women aimed at Studying the etiological factors of female infertility and to evaluate the effect of pharmacist--led patient counselling in improving pregnancy rate and medication adherence among infertile couple.

In this present study it is found that PCOS (66.2%) is most common etiological factor among women with infertility. In the study population 60.6% women experience irregular menstruation which is the second most important etiological cause for infertility in this population. In study population 51.4% women were between the age 25 – 35 years. Overweight being an important etiology of infertility accounts for about 46.5% population of this study. Other etiological factors studied include history of use of contraceptives (25.4%), Thyroid abnormalities (24.6%), Underweight (20.94%), Hirsutism (11.3%), obesity (8.95%) and endometriosis (3.5%).

In a previous study by **FatemehPeyromusavi** et al., "**Factors Affecting Response to Infertility Treatment**" (2016)^[14] showed that (7.63%) having irregular menstrual cycles, (27.7%) were positive for hirsutism, (23.18%) patients were having a history of contraception. These findings have a greater difference when compared with our study.

In another study by Seyedeh Zahra Masoumi et al., "An epidemiologic survey on the causes of infertility in patients referred to infertility center in Fatemieh Hospital in Hamadan" (2015)^[21] showed majority of women (57.2%) in study population were in the age group of 20-30 years, which is a similar findings of our study and also in this study 62.6% population were having menstrual disorders (disorders of cycle length and flow), 58.7% are having disease such as diseases (obesity, thyroid diseases, diabetes) etc.

Seyedeh Zahra Masoumi et al., "An epidemiologic survey on the causes of infertility in patients referred to infertility center in Fatemieh Hospital in Hamadan" (2015)^[21] also showed that there was statistically significant relationship obesity with increasing duration of infertility. But in our study, most of the women were overweight.

Jan Willem van der Steeg et al., "Obesity affects spontaneous pregnancy chances in subfertile, ovulatory women" (2008)^[24] in a study showed that the probability of a spontaneous pregnancy declined linearly with a body mass index (BMI) over 29 kg/m. A BMI below 18.5 kg/m2 was found in 3.7% of the women, between 18.5 and 25 in 67%, between 25 and 30 in 19%, between 30 and 35 kg/m2 in 6.7%, and 35 kg/m2 in 3.8% this shows a similar finding when compared with our study as most of our study population were overweight.

Francisco Bolumar et al., "**Body Mass Index and Delayed Conception: A European Multicenter Study on Infertility and Subfecundity**" (2000) ^[55] in a study shown that Approximately 12 percent of all women were overweight (BMI > 25 kg/m2), and just over 3 percent were obese (BMI > 30 kg/m2).

BalamuthuKadalmani et al., **''cohort study of endometriosis in south Indian district''**(2016) ^[56] study showed that endometriosis has a negative impact on fertility



invariably of primary or secondary infertility. Among the 569 subjects, 195 (34.27%) women with infertility problems presented with endometriosis.

J. Prescott et al., "A prospective cohort study of endometriosis and subsequent risk of infertility"^[25] (2016) in his study showed that endometriosis remained significantly associated with a 78% greater risk of infertility. Laparoscopically confirmed endometriosis was reported by 751 (16%) infertile women. Women with a history of endometriosis had a 2-fold greater risk of infertility after adjusting for age. But in this study only a small population reported to have endometriosis.

This study examined the effects of lifestyle intervention through counselling on etiological factors of infertility. Our findings suggest that Etiological factors like Overweight, PCOS, Irregular cycle, Thyroid were found to be improved in response to lifestyle intervention. PCOS is having a significant improvement (0.001*) in interventional group when compared to control group who have not received any intervention. Etiological factors like irregular cycle (0.130), Thyroid (0.141), Hirsutism (0.025), overweight (0.568) etc were also have nonsignificant improvement in interventional group when compared to control group.

Lisa J Moran et al., ''Lifestyle changes in women with polycystic ovary syndrome'' (2011) ^[60] in a study showed that Lifestyle intervention improves body composition, hyperandrogenism (high male hormones and clinical effects) and insulin resistance in women with PCOS. These included endpoint values for total testosterone (P = 0.004), hirsutism or excess hair growth by the Ferriman- Gallwey score (P = 0.04), weight (P<0.00001).

Chan Hee Kim et al., in his study"'Effects of lifestyle modification in polycystic ovary syndrome compared to metformin only or metformin addition: A systematic review and meta-analysis", [57] showed that There was no significant difference in the improvement in menstrual frequency between the groups (lifestyle modification vs metformin+ lifestyle modification in pcos patients) (p=0.50). There was no significant difference in the weight loss between the groups (p=0.73). In the present study improvement in PCOS is statistically significant between interventional and control group. Improvement in other etiological factors

were not statistically significant between two groups.

Chan Hee Kim et al., in his study' **Effects of lifestyle modification in polycystic ovary syndrome compared to metformin only or metformin addition: A systematic review and meta-analysis**'' also showed that there was no significant difference in the pregnancy rate between the Lifestyle intervention and the metformin + lifestyle modification group (p=0.30, MD=1.44). Similarly, this study also showed a non-significant pregnancy rate improvement between groups.

The present study assessed the medication knowledge of infertility patients using MMAS-8 questionnaire at the baseline and at review after 2 months. There was a significant improvement in the medication adherence before and after education in both the interventional and control group and after patient education by the pharmacist (0.001).

Avinsaji et al., in a study "Impact of pharmacist intervention on medication knowledge and adherence in hemodialysis patients" done in hemodialysis patients showed that test group had significant improvement (p<0.05) in their medication adherence and knowledge whereas there was no change in control group.

VI.CONCLUSION

This study was conducted in a short time period and with a small sample size (N =142). This study makes important contributions to the knowledge of etiological factors associated with infertility. In this study it is shown that among infertile women etiological factors like PCOS, Irregular menstrual cycle, overweight is more prominent. Therefore, from these results we can suggest that women should pay more attention to factors such as BMI, menstrual cycles (irregular) and PCOS because disregarding any of the above can have a significant impact on fertility.

The findings of the present study provide some evidence in support of counseling with lifestyle changes appears to improve etiological factors and pregnancy rate in infertile women. On the basis the results, counselling is beneficial for infertile patients, but more effective studies are needed.

Patient education on medication adherence provided by pharmacist resulted in increasing medication adherence at the end of the study but both interventional group as well as control group were shown a significant improvement.



BIBLIOGRAPHY

- [1]. International Committee for Monitoring Assisted Reproductive Technology (ICMART) and the World Health Organization (WHO) revised glossary of ART terminology, 2009*
- [2]. Cong J, Li P, Zheng L, Tan J. Prevalence and Risk Factors of Infertility at a Rural Site of Northern China. PLoS One. 2016 May 13;11(5)
- [3]. Infertility: An Overview A Guide for Patients Revised 2012 AMERICAN SOCIETY FOR REPRODUCTIVE MEDICINEi
- [4]. Girum, T., Wasie, A. Return of fertility after discontinuation of contraception: a systematic review and meta-analysis. ContraceptReprod Med 3, 9 (2018).
- [5]. Adherence to long-term therapies: evidence for action. Geneva, Switzerland: World Health kOrganization; 2003. p. 211
- [6]. Kolstad HA, Bonde JP, Hjøllund NH, Jensen TK, Henriksen TB, Ernst E, Giwercman A, Skakkebaek NE, Olsen J. Menstrual cycle pattern and fertility: a prospective follow-up study of pregnancy and early embryonal loss in 295 couples who were planning their first pregnancy. FertilSteril. 1999 Mar;71(3):490-6.
- [7]. Brown MT, Bussell JK. Medication adherence: WHO cares? Mayo Clin Proc. 2011 Apr;86(4):304-14.
- [8]. Diane E Mahoney, Cynthia L Russell, An-Lin Cheng, Medication Adherence Among Women Undergoing Infertility Treatment: A Systematic Review, International Journal of Women's Health and Reproduction Sciences 7 (2), 141-149, 2019
- [9]. Senapati S, Barnhart K. Managing endometriosis-associated infertility. ClinObstet Gynecol. 2011 Dec;54(4):720-6.
- [10]. Silvestris E, de Pergola G, Rosania R, Loverro G. Obesity as disruptor of the female fertility. ReprodBiolEndocrinol. 2018 Mar 9;16(1):22.
- [11]. AGE AND FERTILITY A Guide for Patients AMERICAN SOCIETY FOR REPRODUCTIVE MEDICINE
- [12]. Rose LE, Kim MT, Dennison CR, Hill MN. The contexts of adherence for African Americans with high blood pressure. J AdvNurs. 2000 Sep;32(3):587-94.

- [13]. Osterberg L, Blaschke T. Adherence to medication. N Engl J Med 2005 Aug;353(5):487-497.
- [14]. Peyromusavi F, Barouni M, Naderi T, Shahravan A. Factors Affecting Response to Infertility Treatment: Case of Iran. Glob J Health Sci. 2015 May 17;8(1):118-23.
- [15]. Adamson PC, Krupp K, Freeman AH, Klausner JD, Reingold AL, Madhivanan P. Prevalence & correlates of primary infertility among young women in Mysore, India. Indian J Med Res. 2011 Oct;134(4):440-6.
- [16]. Boivin J, Bunting L, Collins JA, Nygren KG. International estimates of infertility prevalence and treatment-seeking: potential need and demand for infertility medical care. Hum Reprod. 2007 Jun;22(6):1506-12.
- [17]. Homan GF, Davies M, Norman R. The impact of lifestyle factors on reproductive performance in the general population and those undergoing infertility treatment: a review. Hum Reprod Update. 2007 May-Jun;13(3):209-23.
- [18]. Nekuei N, Nasr Esfahani MH, Kazemi A. Preconception counseling in couples undergoing fertility treatment. Int J FertilSteril. 2012;6(2):79-86.
- [19]. Katole A, Saoji AV. Prevalence of primary infertility and its associated risk factors in urban population of central India: A community-based cross-sectional study. Indian J Community Med 2019; 44:337-41
- [20]. Shamila S, Sasikala S L. Primary report on the risk factors affecting female infertility in South Indian districts of Tamil Nadu and Kerala. Indian J Community Med 2011; 36:59-61
- [21]. Masoumi SZ, Parsa P, Darvish N, Mokhtari S, Yavangi M, Roshanaei G. An epidemiologic survey on the causes of infertility in patients referred to infertility center in Fatemieh Hospital in Hamadan. Iran J Reprod Med. 2015 Aug;13(8):513-6.
- [22]. Kumar D. Prevalence of female infertility and its socio-economic factors in tribal communities of Central India. Rural Remote Health. 2007 Apr-Jun;7(2):456. Epub 2007 May 8.
- [23]. Dağ ZÖ, Dilbaz B. Impact of obesity on infertility in women. J Turk GerGynecol Assoc. 2015 Jun 1;16(2):111-7.
- [24]. van der Steeg JW, Steures P, Eijkemans MJ, Habbema JD, Hompes PG, Burggraaff JM,



Oosterhuis GJ, Bossuyt PM, van der Veen F, Mol BW. Obesity affects spontaneous pregnancy chances in subfertile, ovulatory women. Hum Reprod. 2008 Feb;23(2):324-8.

- [25]. Prescott J, Farland LV, Tobias DK, Gaskins AJ, Spiegelman D, Chavarro JE, Rich-Edwards JW, Barbieri RL, Missmer SA. A prospective cohort study of endometriosis and subsequent risk of infertility. Hum Reprod. 2016 Jul;31(7):1475-82.
- [26]. Deatsman S, Vasilopoulos T, Rhoton-Vlasak A. Age and Fertility: A Study on Patient Awareness. JBRA Assist Reprod. 2016 Aug 1;20(3):99-106.
- [27]. Haqq L, McFarlane J, Dieberg G, Smart N. Effect of lifestyle intervention on the reproductive endocrine profile in women with polycystic ovarian syndrome: a systematic review and meta-analysis. Endocr Connect. 2014 Feb 28;3(1):36-46.
- [28]. Hassan MA, Killick SR. Negative lifestyle is associated with a significant reduction in fecundity. FertilSteril. 2004 Feb;81(2):384-92.
- [29]. Esmaeilzadeh S, Delavar MA, Zeinalzadeh M, Mir MR. Epidemiology of infertility: a population-based study in Babol, Iran. Women Health. 2012;52(8):744-54.
- [30]. Crosignani PG, Colombo M, Vegetti W, Somigliana E, Gessati A, Ragni G. Overweight and obese anovulatory patients with polycystic ovaries: parallel improvements in anthropometric indices, ovarian physiology and fertility rate induced by diet. Hum Reprod. 2003 Sep;18(9):1928-32.
- [31]. Gorry A, White DM, Franks S. Infertility in polycystic ovary syndrome: focus on lowdose gonadotropin treatment. Endocrine. 2006 Aug;30(1):27-33.
- [32]. Costello MF, Misso ML, Wong J, Hart R, Rombauts L, Melder A, Norman RJ, Teede HJ. The treatment of infertility in polycystic ovary syndrome: a brief update. Aust N Z J ObstetGynaecol. 2012 Aug;52(4):400-3.
- [33]. Samer El Hayek, Lynn Bitar, Layal H. Hamdar, Fadi G. Mirza, Georges Daoud Poly Cystic Ovarian Syndrome: An Updated Overview Front Physiol. 2016; 7: 124.
- [34]. Priya DM, Akhtar N, Ahmad J. Prevalence of hypothyroidism in infertile women and evaluation of response of treatment for hypothyroidism on infertility. Indian J

EndocrinolMetab. 2015 Jul-Aug;19(4):504-6.

- [35]. RODRIGUES, P. A., A. Saji, P. Raj, and S. Sony. "Impact of pharmacist intervention on medication knowledge and adherence in hemodialysis patients". International Journal of Pharmacy and Pharmaceutical Sciences, vol. 11, no. 7, July 2019, pp. 131-3,
- [36]. Jimmy B, Jose J. Patient medication adherence: measures in daily practice. Oman Med J. 2011 May;26(3):155-9.
- [37]. Gibbs S, Waters WE, George CF. The benefits of prescription information leaflets (1). Br J ClinPharmacol. 1989;27(6):723-739.
- [38]. Rani, N., P.Soundararajan, C. L. Samyuktha, G. Kannan, and P.Thennarasu. "Impact of clinical pharmacist provided education on medication knowledge and adherence of hemodialysis patients in a south indian university hospital". Asian Journal of Pharmaceutical and Clinical Research, vol. 6, no. 8, Sept. 2013, pp. 24-27,
- [39]. Burge S, White D, Bajorek E, Bazaldua O, Trevino J, Albright T, Wright F, Cigarroa L. Correlates of medication knowledge and adherence: findings from the residency research network of South Texas. Fam Med. 2005 Nov-Dec;37(10):712-8.
- [40]. Roter DL, Hall JA, Merisca R, Nordstrom B, Cretin D, Svarstad B. Effectiveness of interventions to improve patient compliance: a meta-analysis. Med Care. 1998 Aug;36(8):1138-61.
- [41]. Lee GK, Wang HH, Liu KQ, Cheung Y, Morisky DE, Wong MC. Determinants of medication adherence to antihypertensive medications among a Chinese population using Morisky Medication Adherence Scale. PLoS One. 2013 Apr 25;8(4): e62775.
- [42]. Chong WW, Aslani P, Chen TF. Effectiveness of interventions to improve antidepressant medication adherence: a systematic review. Int J ClinPract. 2011 Sep;65(9):954-75.
- [43]. Aljumah K, Hassali MA. Impact of pharmacist intervention on adherence and measurable patient outcomes among depressed patients: a randomised controlled study. BMC Psychiatry. 2015 Sep 16; 15:219.
- [44]. Nieuwlaat R, Wilczynski N, Navarro T, Hobson N, Jeffery R, Keepanasseril A, Agoritsas T, Mistry N, Iorio A, Jack S,



Sivaramalingam B, Iserman E, Mustafa RA, Jedraszewski D, Cotoi C, Haynes RB. Interventions for enhancing medication adherence. Cochrane Database Syst Rev. 2014 Nov 20;2014(11):CD000011.

- [45]. Nguyen T, Nguyen TH, Nguyen PT, Tran HT, Nguyen NV, Nguyen HQ, Ha BN, Pham TT, Taxis K. Pharmacist-Led Intervention to Enhance Medication Adherence in Patients with Acute Coronary Syndrome in Vietnam: A Randomized Controlled Trial. Front Pharmacol. 2018 Jun 21; 9:656.
- [46]. Parker M, Warren A, Nair S, Barnard M. Adherence to treatment for polycystic ovarian syndrome: A systematic review. PLoS One. 2020 Feb 13;15(2): e0228586.
- [47]. Anghel LA, Farcas AM, Oprean RN. An overview of the common methods used to measure treatment adherence. Med Pharm Rep. 2019 Apr;92(2):117-122.
- [48]. M'imunya JM, Kredo T, Volmink J. Patient education and counselling for promoting adherence to treatment for tuberculosis. Cochrane Database Syst Rev. 2012 May 16;2012(5).
- [49]. Boskovic J, Mestrovic A, Leppée M, Bago M, Sostar Z, Naletilic D. Pharmacist Competences and Impact of Pharmacist Intervention on Medication Adherence: An Observational Study. PsychiatrDanub. 2016 Dec;28(4):420-427.
- [50]. Karsten MDA, van Oers AM, Groen H, Mutsaerts MAQ, van Poppel MNM, Geelen A, van de Beek C, Painter RC, Mol BWJ, Roseboom TJ, Hoek A; LIFEstyle study group. Determinants of successful lifestyle change during a 6-month preconception lifestyle intervention in women with obesity and infertility. Eur J Nutr. 2019 Sep;58(6):2463-2475.
- [51]. Samer Tannus Yechiel Z Burke Shahar Kol; Treatment Strategies for the Infertile Polycystic Ovary Syndrome Patient Women's Health 2015 11:6, 901-912
- [52]. Criterion validity of 8-item Morisky Medication Adherence Scale in patients with asthma Ana Janežič, Igor Locatelli, Mitja Kos PLoS One. 2017; 12(11)
- [53]. Morisky DE, Green LW, Levine DM. Concurrent and predictive validity of a selfreported measure of medication adherence. Med Care. 1986 Jan;24(1):67-74.

- [54]. Gerardo Sison, PharmD, The Morisky Medication Adherence Scale: An Overview 2018
- [55]. Bolúmar F, Olsen J, Rebagliato M, Sáez-Lloret I, Bisanti L. Body mass index and delayed conception: a European Multicenter Study on Infertility and Subfecundity. Am J Epidemiol. 2000 Jun 1;151(11):1072-9.
- [56]. Rajeswari, Mohan; Ramanidevi, Thirunavukarasu; Kadalmani, Balamuthu. Cohort study of endometriosis in south Indian district. International Journal of Reproduction, Contraception, Obstetrics and Gynecology, v. 5, n. 11, p. 3883-3888, dec. 2016.
- [57]. Kim, C.H., Chon, S.J. & Lee, S.H. Effects of lifestyle modification in polycystic ovary syndrome compared to metformin only or metformin addition: A systematic review and meta-analysis. Sci Rep 10, 7802 (2020).
- [58]. Kristin L.Rooney, BA and Alice D. Domer, "The relationship between stress and infertility" Dialogues ClinNeurosci. 2018 Mar; 20910:41-47
- [59]. Azziz R, Carmina E, Dewailly D, Diamanti-Kandarakis E, Escobar-Morreale HF, Futterweit W, Janssen OE, Legro RS, Norman RJ, Taylor AE, Witchel SF; Androgen Excess Society. Positions statement: criteria for defining polycystic ovary syndrome as a predominantly hyperandrogenic syndrome: an Androgen guideline. Excess Society J ClinEndocrinolMetab. 2006 Nov;91(11):4237-45.
- [60]. Lisa J Moran, Samantha K Hutchison, Robert J Norman, Helena J Teede; 'Lifestyle changes in women with polycystic ovary syndrome''; Cochrane Database of Systemic Reviws;2011